# ィXI partners in excellence

# **Pre Public Examination**

GCSE Mathematics (Edexcel style) May 2017 **Higher Tier** Paper 2H

Name ..... Class

.....

## TIME ALLOWED

1 hour 30 minutes

#### **INSTRUCTIONS TO CANDIDATES** • Answer all the questions.

- · Read each question carefully. Make sure you know what you have to do before starting your answer.
- You are permitted to use a calculator in this paper. ٠
- Do all rough work in this book.

## **INFORMATION FOR CANDIDATES**

- The number of marks is given in brackets () at the end of each • question or part question on the Question Paper.
- You are reminded of the need for clear presentation in your answers.
- The total number of marks for this paper is **80**.

#### © The PiXL Club Limited 2017

This resource is strictly for the use of member schools for as long as they remain members of The PiXL Club. It may not be copied, sold nor transferred to a third party or used by the school after membership ceases. Until such time it may be freely used within the member school. All opinions and contributions are those of the authors. The contents of this resource are not connected with nor endorsed by any other company, organisation or institution.

ners in excellence			
Unestion 1 2 3 4 5 6 7 8 9	Mark	Jo no 100 2 4 5 2 2 4 4 4 4 5 4 5 4 3 4 4 4 4 4 4 4 4 4 4 4	
1		2	
2		4	
3		5	
4		2	
5		2	
6		4	
7		4	
8		4	
9		5	
10 11 12 13		4	
11		5	
12		4	
13		3	
14 15 16 17 18		4	
15		4	
16		4	
17		4	
18		4	
19		6	
20		6	
Total		80	



#### Answer ALL questions.

#### Write your answers in the spaces provided.

#### You must write down all the stages in your working.

#### Question 1.

A cricket team played eight innings. The mean number of runs for the eight innings is 20 The cricket team played one more inning. The mean number of runs for all nine innings is 23 Work out the number of runs the team made in the ninth inning.

..... points

(Total 2 marks)

#### Question 2.

The width of a rectangular sports pitch is x metres, where *x* is an integer.

The length of the pitch is 20 m more than its width.

Given that the perimeter of the pitch must be less than 300 m

Find the greatest possible width of the rectangular sports pitch.

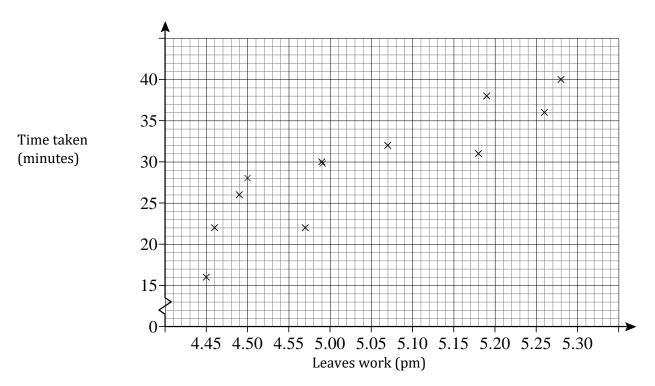
..... m



## **Question 3.**

Becky cycles home from work each day.

The scatter graph shows information about her journey times.



(a) The table shows one more set of journey times.

Leaves work (pm)	5.17
Arrives home (pm)	5.51

Complete the scatter graph using the data from the table.

(*b*) Describe the correlation.

(c) Becky leaves work at 5.12 pm

What time will Sara arrive home?

.....

.....

(3)

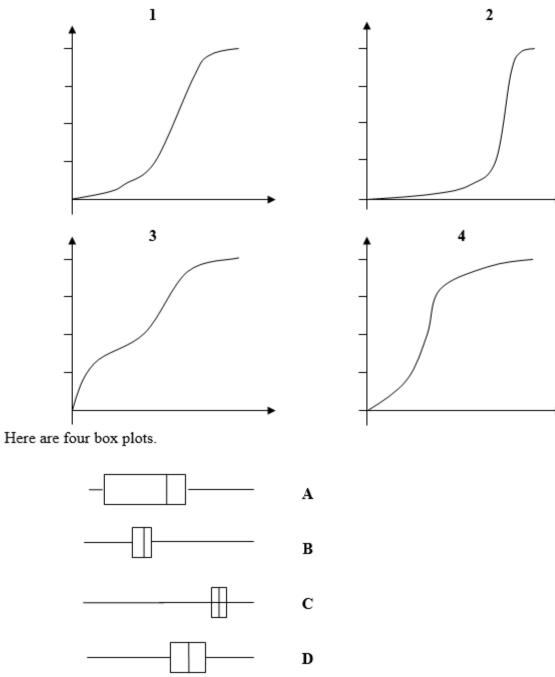
(Total 5 marks)

(1)

(1)

# Question 4.

Here are four cumulative frequency diagrams.



For each box plot write down the number of the appropriate cumulative frequency diagram.

- A and .....
- B and .....
- C and .....
- D and .....

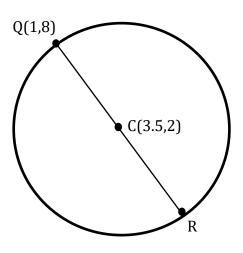


# Question 5.

Below is a diagram of a circle.

QR is the diameter of the circle and C is the centre of the circle.

Find the coordinates of point R.



(.....)



# Question 6.

Here is a trapezium.

Work out the area of the trapezium.

Give your answer correct to 3 significant figures.

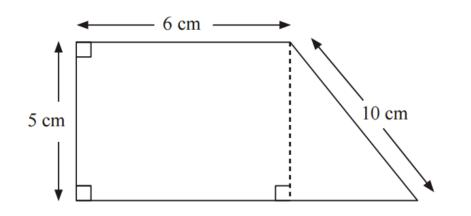


Diagram NOT accurately drawn

.....cm<sup>2</sup>



## **Question 7.**

Dave imports cars from Australia.

He sells them in the UK. He has just bought a car in Australia costing \$25 000.

It cost him £900 to import the car to the UK.

The exchange rate is  $\pounds 1 = \$1.25$ 

Dave needs to make a profit of 15% on his total costs.

Work out the least amount that Dave must sell the car for in the UK.

Give your answer in pounds.

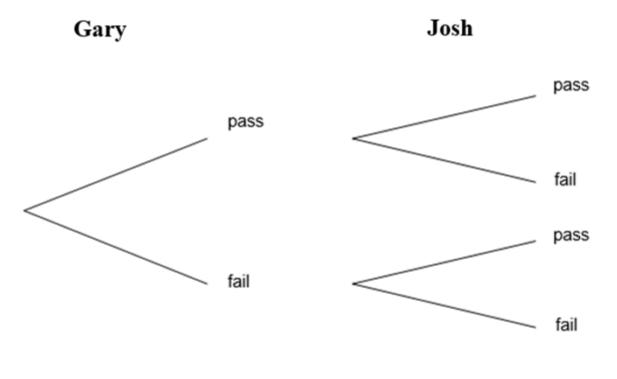
£.....



## **Question 8.**

Gary has a 70% chance of passing his maths test. Josh has a 65% chance of passing his maths test.

(a) Complete the probability tree diagram.



(b) Work out the probability that Gary and Josh both pass their maths test.

.....

(2)



# Question 9.

The diagram shows a plot of land.

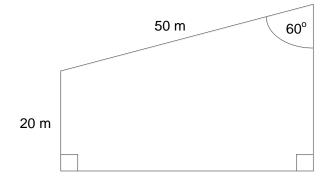


Diagram NOT accurately drawn

A fence is built on the perimeter of the land.

The fence costs  $\pounds 11.45$  per metre.

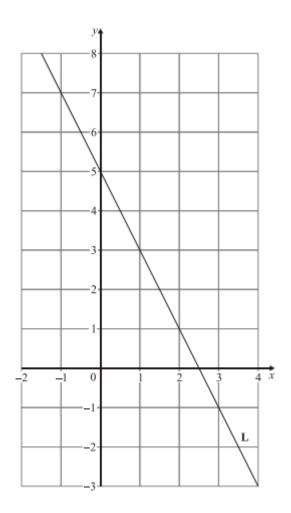
Work out the cost of building the fence.

£.....



# Question 10.

The line **L** is drawn below.



Find an equation of the line perpendicular to line  $\mathbf{L}$  that passes through the point (1, 1).



## Question 11.

Julia and Steve go to the furniture store. Julia purchases 2 tables and 3 chairs. She pays a total of £2000. Steve purchases 3 tables and 2 chairs. He pays a total of £2500. Find the cost of each table and a chair.

Table	

Chair .....



## Question 12.

The mass of a sphere, M, is directly proportional to the cube of r, where r is the radius of the sphere in cm

When r = 10 cm, M = 200 grams.

Work out the mass of a sphere, made of the same material, with a radius of 15 cm.

.....grams



## Question 13.

Here is a vase in the shape of a cylinder.




Diagram NOT accurately drawn

The vase has a radius of 5.6 cm.

There is  $1250 \text{ cm}^3$  of water in the vase.

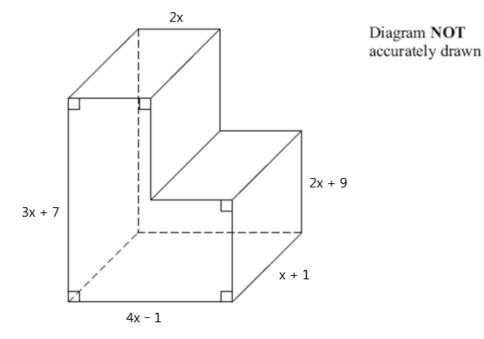
Work out the depth of the water in the vase. Give your answer correct to 1 decimal place.

..... cm



## Question 14.

The diagram shows an L-shaped prism.



All measurements are in centimetres.

Find an expression, in terms of x, for the volume, in cm<sup>3</sup>, of the prism.

You must show your working.

Give your answer in its simplest form.



# Question 15.

Make *a* the subject of the formula

$$P = \frac{n^2 + a}{n + a}$$

.....

(Total 4 marks)

# Question 16.

Prove that, for all positive values of n,

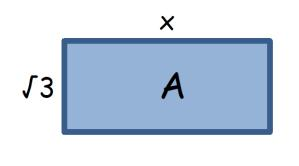
$$\frac{1}{4}(2n+1)(n+4) - \frac{1}{4}n(2n+1) = 2n+1$$

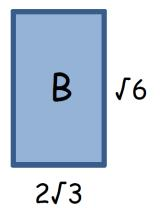


# Question 17.

The area of rectangle A is the same as the area of rectangle B.

Find the value of *x*.





Give your answer in the form  $a\sqrt{6}$ 

You must show all your working.



### Question 18.

Emma drops a ball from a height of *d* metres onto the ground. The time, *t* seconds, that the ball takes to reach the ground is given by

$$t = \sqrt{\frac{2d}{g}}$$

where  $g \text{ m/s}^2$  is the acceleration due to gravity.

d = 34.2 correct to 3 significant figures. g = 7.6 correct to 2 significant figures.

(*a*) Write down the upper bound of *g*.

(*b*) Calculate the lower bound of *t*.

You must show all your working.

.....

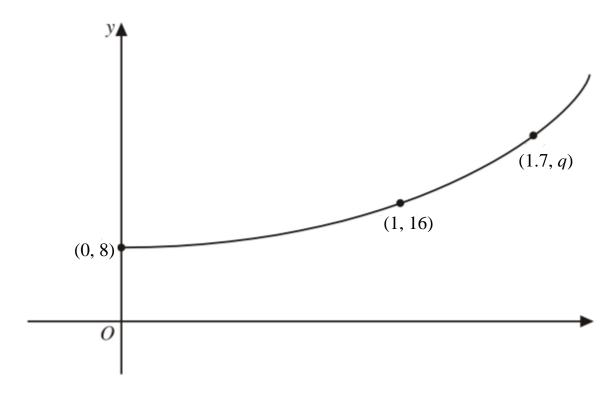
.....

(1)



# Question 19.

This sketch shows part of the graph with equation  $= ab^x$ , where *a* and *b* are constants.



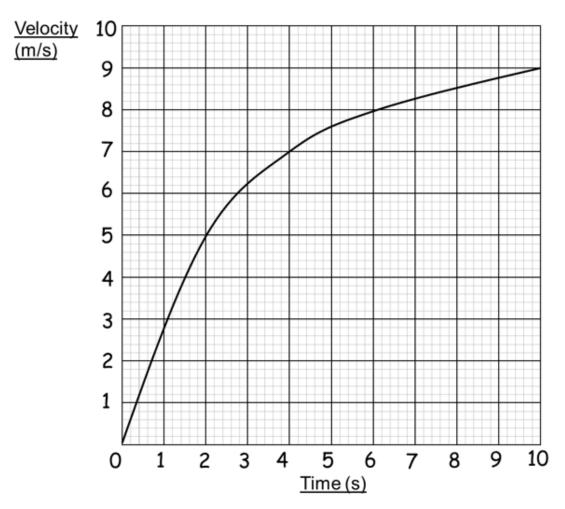
The points with coordinates (0, 8), (1, 16) and (1.7, q) lie on the graph.

Calculate the values of *a*, *b* and *q*.



# Question 20.

The graph below shows the first 10 seconds of a cyclists' journey.



(*a*) Calculate an estimate for the distance travelled by the cyclist in these 10 seconds.Use 5 strips of equal widths.



(b) Is this area an overestimate or underestimate for the distance travelled?

Give a reason.

(2)

(Total 6 marks)

**TOTAL FOR PAPER IS 80 MARKS**