ALEVEL PHOTOGRAPHY TRANSITION PROJECT 2021

Most of you (as you are all keen photographers and have applied for the A Level Photography course at Stoke Newington School & Sixth Form) will have been taking lots of photographs during the lockdown and in the time running up to your transition from Year 11 to Year 12. The observations that you make during the lockdown and as the country emerges and returns to the new 'normal' are a precious record of this time.

You have a choice of three themes for your project.

Choose the one you like the best and which fits in with the photographs you have already taken or want to take.

The themes are:

The Urban Environment' 'Available Light' 'The Senses'

There are some images on the following slides which might give you some ideas


The Urban Environment.







Daniel Hewitt




Gabriele Basilico

Berenice Abbot







Michael Wolf

Joseph Zorn

Aaron Yeoman










Lilo Raymond



Tom Hunter



David George
















Keith Arnatt

Masie Cousins






Candice Ghai

Kyle Thompson





Stephen Gill Jennifer McClure

Task 1:

Start watching The Age of the Image on BBC iPlayer. Click here to access the link

There are 4 episodes and you should watch them all before you start A Level Photography in September.

The Age
Of The
Image

Task 2:

Choose your theme and write an introduction to your project. What do you hope to convey in your work and how do you intend to do this through photography?

Task 3:

Find two photographers whose work you like and who take photos on the same theme that you have chosen.

They could be from this PP or ones that you have found yourself. Write analyses of these photographers and remember to discuss how their work relates to your chosen theme.

Task 4:

Take shoots responding to the two photographers that you have analysed. You do not have to COPY their work but you could use some of their techniques and ideas to produce your own version.

Task 5:

Take your fist photo shoot for your chosen idea. Think about it first – what do you want to show? What are you trying to say in relation to your chosen theme? You could take ideas from the photographers you have analysed or you could come up with your own idea.

Task 6:

Follow this with three more shoots developing on your idea and exploring your theme, each one should build on the previous one. Really think about what you are trying to say and plan your shoot before you start it.

Task 6:

Create a document with all of your analyses, shoots and edits – this could take whatever format you want to use – power point, blog, google slides etc – it's up to you (but remember, this is a visual subject so presentation is important).

Task 7:

Finally, write an evaluation of your project and email it to Ms Atkinson. I will forward it to your teacher for next year so that they can see your project before they start to teach you.

